Beneficial Building Electrification in Maryland

Maggie Molina, Sr. Director for Policy ACEEE

August 20, 2020









Agenda

Synergies of building electrification and energy efficiency

Policy trends

Economics of building electrification

Recommendations



Synergies of building electrification and energy efficiency



Beneficial electrification can be a form of energy efficiency

We consider electrification beneficial and a form of EE when it:

- Reduces energy consumption (total source Btus)
- Lowers customer costs
- Reduces greenhouse gas emissions (GHG)

ACEEE support strategies to promote beneficial electrification when it complements but does not undermine traditional energy efficiency policies and programs



Synergies of Efficiency and Electrification



Building shell and other efficiency measures reduce loads, e.g. space heating, which can reduce equipment sizing and therefore costs



At the system level, aggressive EE can keep electricity demand in check, and can lower overall costs to meet new demand from electrification



EE and DR programs also provide opportunities for important value as load flexibility, which becomes increasingly important under electrification

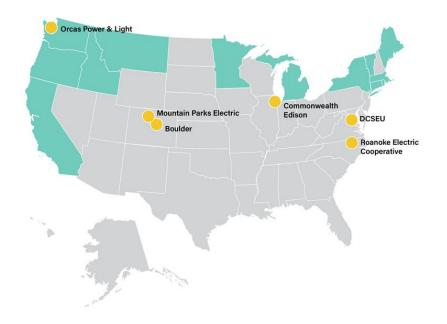


Program & Policy Trends



Program trends

- ACEEE profiled 23 heat pump programs – current annual budgets are \$110 million, up 70% from the prior year.
- Programs are most extensive on West Coast and in Northeast but beginning in other regions too
- Most programs encourage weatherization to reduce loads; about one-third require it.

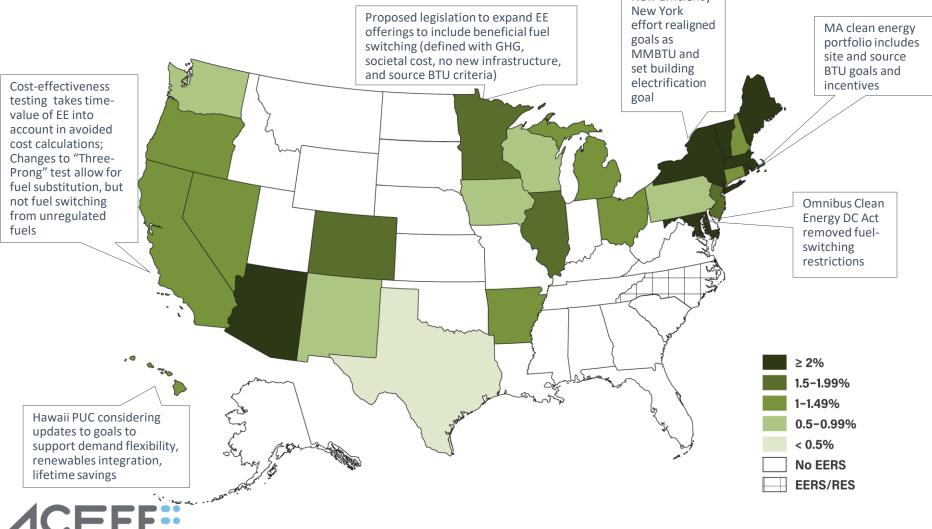


- In areas with high use of delivered fuels, many programs target customers using these fuels because economics are better.
- A few programs are encouraging all-electric new construction.
- Existing programs emphasize residential sector; some small commercial buildings.

Nadel 2020. <u>https://www.aceee.org/topic-</u> brief/2020/06/programs-electrify-space-heating-homes-andbuildings



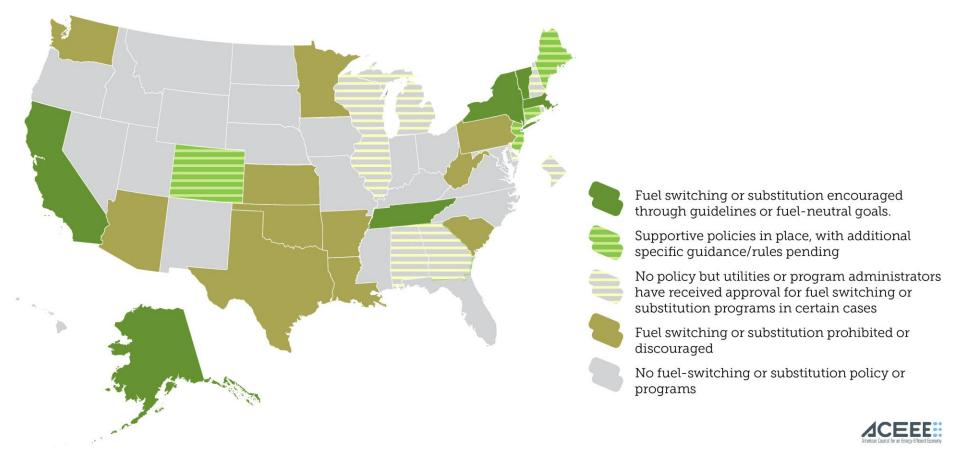
EERS have begun to evolve to better align with climate and grid needs, including beneficial electrification, and equity



American Council for an Energy-Efficient Economy

Source: Next-Generation EERS, ACEEE 2019

Fuel switching rules also have begun to evolve





ACEEE Analysis on Consumer Economics for Residential Heat Pumps



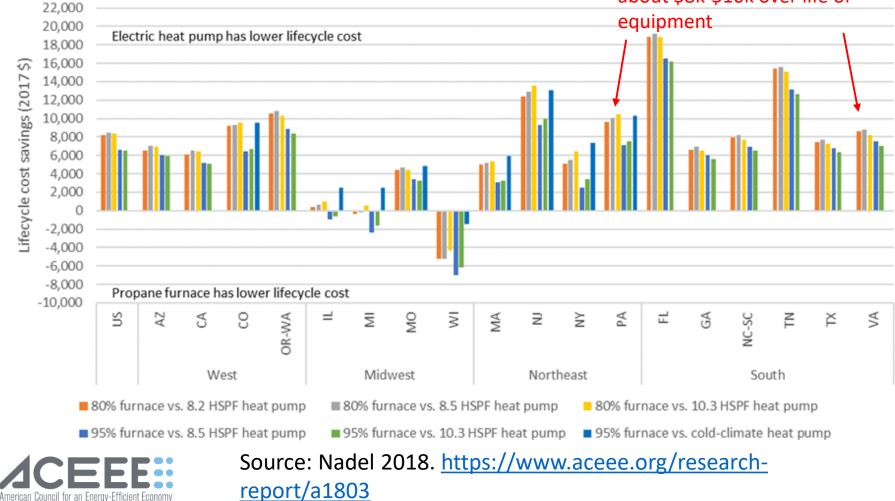
Key assumptions and caveats

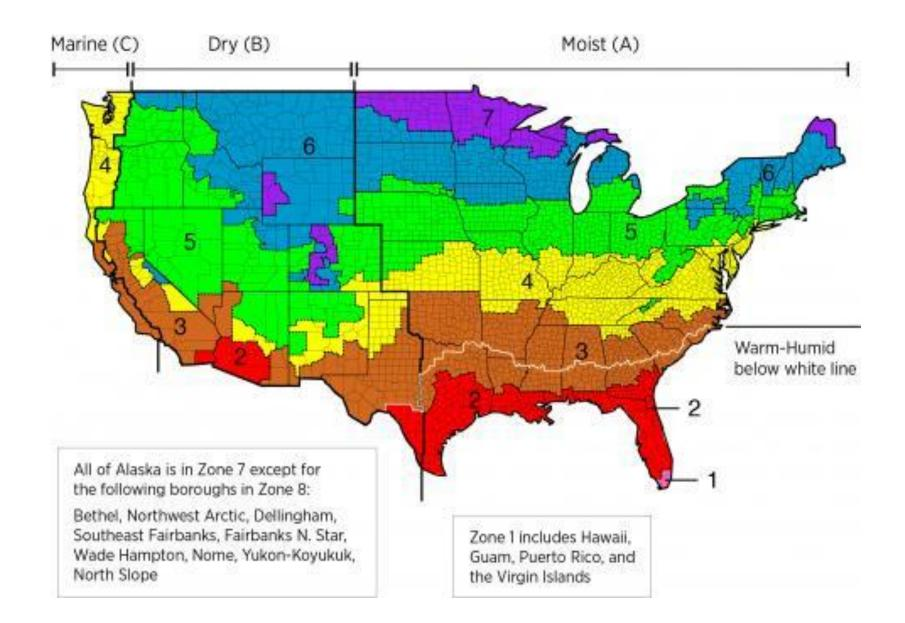
- Heat pump generally installed when existing equipment needs to be replaced including AC (separate analyses on early retirement and partial replacement; not new construction)
- Unit of analysis = Average lifecycle cost savings for full conversion to heat pump; by region/ state
- Includes both capital and operating costs.
- Based on statewide average values (RECS data on energy usage), not range of household values
- Does not assume any financial incentives to convert to heat pumps, which would improve economics for participants
- Does not include any price on GHG emissions/ social cost of carbon



Lifecycle Cost Savings from Converting a Propane Furnace to a Heat Pump

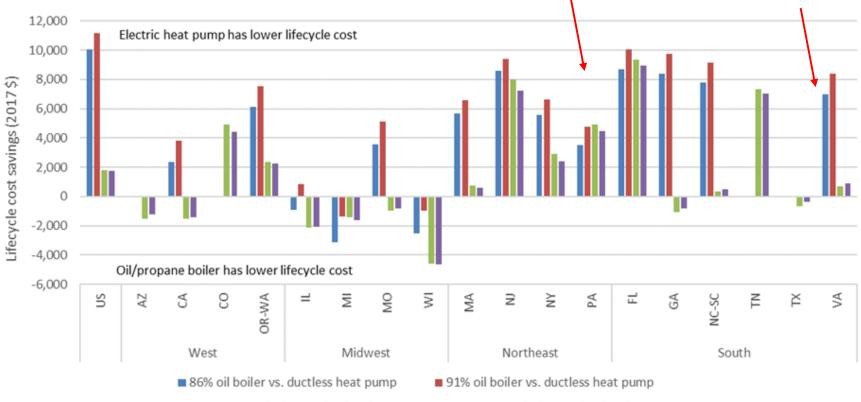
MD likely in between these average values. ASHPs save about \$8k-\$10k over life of







Lifecycle Cost Savings from Installing Ductless Heat Pumps in Homes with Oil or Propane Boilers



84% propane boiler vs. ductless heat pump 90% propane boiler vs. ductless heat pump



High-efficiency heat pumps: cost-effective now relative to propane and oil equipment (Consumer paybacks)

Table ES1. Representative average simple payback period for installing a heat pump at the time an existing oil or propane system needs to be replaced

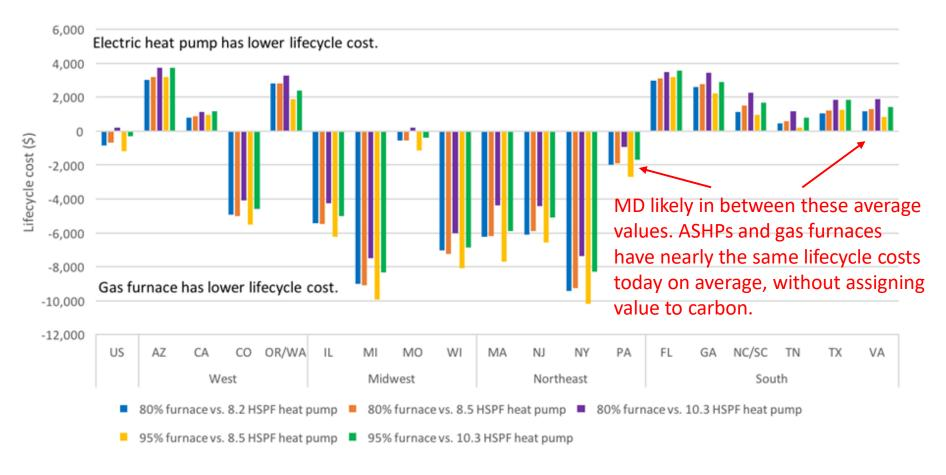
Average simple payback period (years)					
Comparison	US	West	Midwest	Northeast	Southeast
Oil furnace (83% AFUE) vs. HP (8.5 HSPF), includes AC savings	0.9	1.4	1.3 in MO; no savings in Upper MW	1.9	0.8
Propane furnace (80% AFUE) vs. HP (8.5 HSPF), includes AC savings	1.5	1.7	3.4 in MO; no savings in Upper MW	2.0	1.3
Oil boiler (86% AFUE) vs. ductless HP, without AC	4.4	7.3	18.8	6.2	5.1
Propane boiler (84% AFUE) vs. ductless HP, without AC	16.1	12.1	19.8	8.5	9.1
Std. oil water heater to HPWH (2.0 rated EF)	Immediate	Examined only at a national level			
Std. propane water heater to HPWH (2.0 rated EF)	3.9				

Simple paybacks are typically just a few years, except for the Upper Midwest, due to high electricity prices and low oil/propane prices. Note: Payback periods are typically longer relative to natural gas systems.



Source: Nadel 2018, Savings from Replacing Oil and Propane Heating with Heat Pumps, ACEEE

Lifecycle Cost Economics – Natural Gas Furnaces vs. Heat Pumps





Source: Nadel 2016, *Comparative Energy Use of Residential Gas Furnaces and Electric Heat Pumps*, ACEEE

Commercial Electrification Example

- Vishay Tansitor, mixed-use light industrial facility in Bennington, Vermont with a 10-ton rooftop cooling and heating system.
- Existing equipment at end of life.
- Looked at a replacement electric resistance heat system, a propane system, or a high-efficiency heat pump, ultimately choosing the heat pump.
- Conversion cost ~\$12,500 more than a replacement all-electric system; simple payback ~4 years.
- Cost and savings a little lower relative to propane, also ~4 year payback.

https://www.efficiencyvermont.com/Media/Default/bbd/20 15/docs/presentations/efficiency-vermont-air-source-heatnumps in the-commerical-market.pdf



Some concluding observations on consumer economics

- ACEEE analysis shows that residential heat pumps provide lifecycle cost savings for households in mid-Atlantic region on average at time of equipment replacement
 - Economics are most favorable for customers currently heating with propane and fuel oil.
 - For gas customers, *average* household economics just on the margin; some customers will have lifecycle savings others won't.
- Consumer economics data helpful, but customers do not generally make decisions based solely on payback thresholds and lifecycle cost analysis
- Need to target programs to customers appropriately, e.g.
 - Where opportunities are most cost-effective and reduce carbon
 - To those who have participated in retrofit programs in the past
 - Underserved communities



Recommendations



Recommendations

- Maryland can build on its track record of success in energy efficiency for building electrification programs – synergies of pursuing both strategies for societal benefits (GHG, jobs, etc.)
- Engage stakeholders early and often: Incorporate equity at the beginning of policy and program discussions
- Evolve the state's energy efficiency and decarbonization policies, e.g. EERS, fuel-switching rules, to encourage beneficial building electrification
- Given the many technology options and customer applications, target programs to meet needs of customers. Use market transformation principles.
- Align electrification equipment programs with building upgrades and new construction where possible to reduce energy demands, e.g. staged and combined programs



Contact Information

Maggie Molina mmolina@aceee.org 518-361-8193





Appendix



ACEEE Reports on Electrification

- <u>Comparative Energy Use of Residential Furnaces</u> <u>and Heat Pumps</u>, May 2016
- <u>Opportunities for Energy and Economic Savings</u> by Replacing Electric Resistance Heat with Higher Efficiency Heat Pumps, May 2016
- <u>Energy Savings, Consumer Economics, and</u> <u>Greenhouse Gas Emissions Reductions from</u> <u>Replacing Oil and Propane Furnaces, Boilers,</u> <u>and Water Heaters with Air-Source Heat Pumps</u>, July 2018



New models are not one-size fits all

New York

Massachusetts

CO2e reduction goals

Utilityproposed gas savings goal (TBtu)

185 TBtu fuelneutral goal

Electric savings goal (MWh)

2020 order

Heat pump goal (5 TBtu)

Fuel-neutral goal (net lifetime MMBtu, annual site and source MMBtu)

> Net annual and lifetime Net annual therms and lifetime

Summer and winter peak MW

Net economic benefits

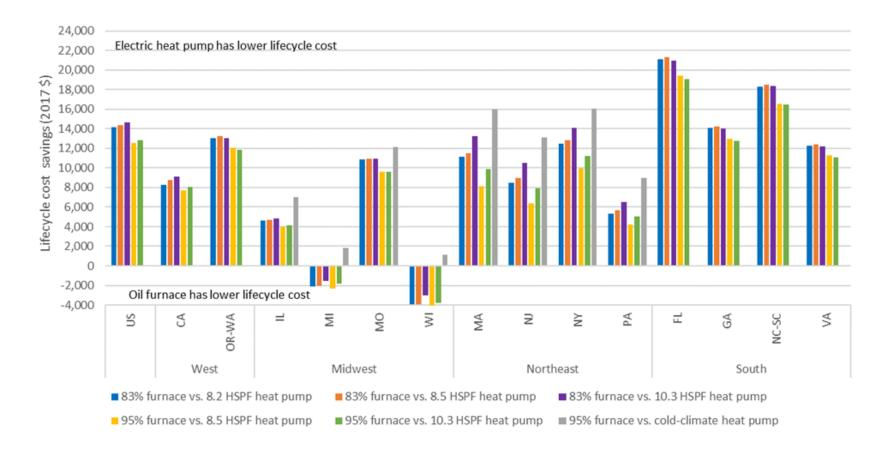
Update: NY heat pump goal reduced to 3.6 TBtu in January



Source: Next-Generation EERS, ACEEE 2019

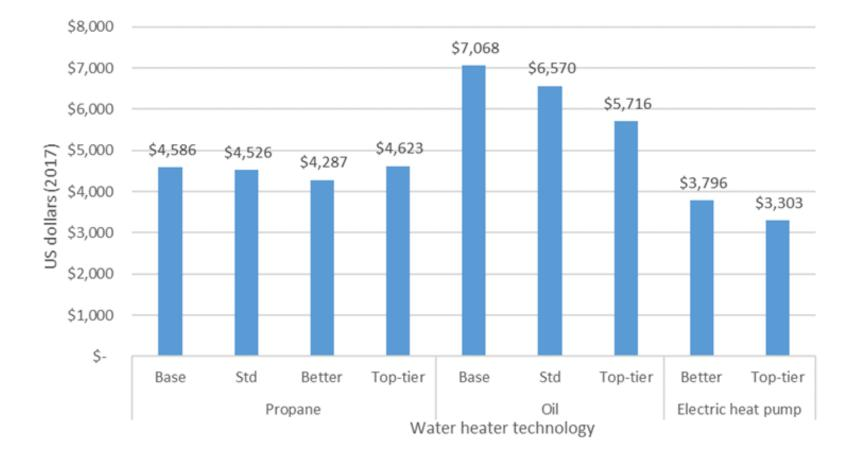
MWh

Lifecycle Cost Savings from Converting an Oil Furnace to a Heat Pump



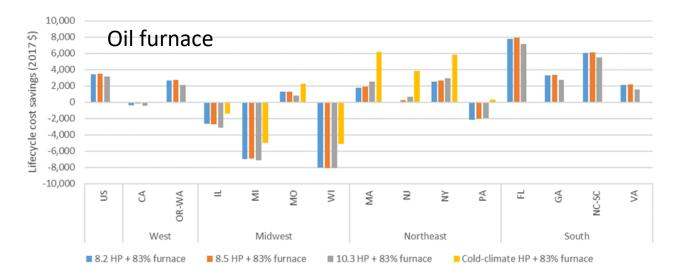


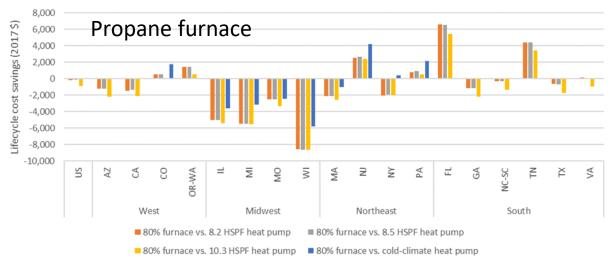
Lifecycle Cost Comparison for Water Heaters





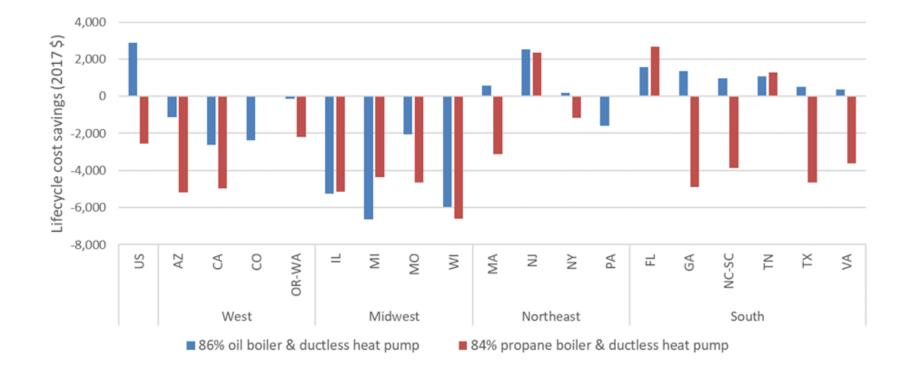
Lifecycle Cost Savings from Partial Replacement Often Modest





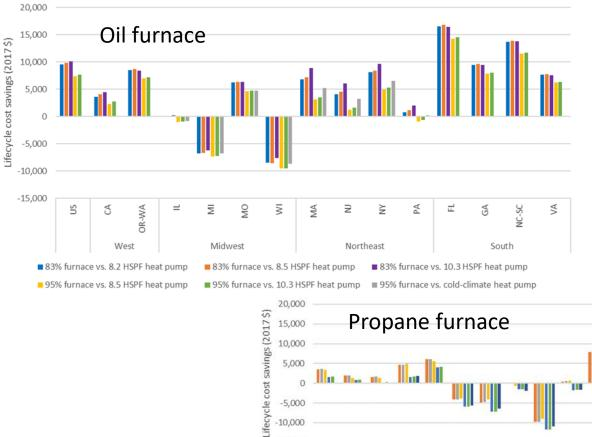


LCC of Partial Replacement of Boilers

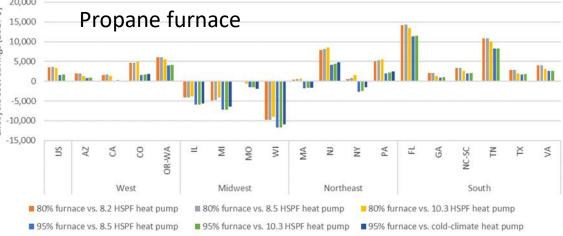




Lifecycle Cost Savings from Early Replacement (5 years early)







LCC of Early Replacement of Boilers

