

MARYLAND USED OIL RECYCLING PROGRAM (CY21 DATA)

Prepared by: Land and Materials Administration Oil Control Program

Prepared for: Senate Education, Health, and Environmental Affairs Committee

House Environment and Transportation Committee

Larry Hogan, Governor State of Maryland

Boyd K. Rutherford, Lt. Governor State of Maryland

Bill Ferguson, Senate President Maryland General Assembly

Adrienne A. Jones, House Speaker Maryland General Assembly

February 2022

MARYLAND DEPARTMENT OF THE ENVIRONMENT 1800 Washington Boulevard | Baltimore, MD 21230 | mde.maryland.gov 410-537-3314 | 800-633-6101 x3314 | TTY Users: 7-1-1

Page Left Intentionally Blank

EXECUTIVE SUMMARY

The Maryland Used Oil Recycling Program (Program) is administered by the Maryland Department of the Environment (MDE) through a memorandum of understanding (MOU) with Maryland Environmental Service (MES). The authority for the Program is found in the *Maryland Used Oil Recycling Act*, Section 5-1001 of the Environment Article, *Annotated Code of Maryland*.

MES is responsible for implementing a statewide program for the construction, operation, and the routine maintenance of used oil collection facilities; providing public education and outreach programs related to the disposal of used oil; and maintaining an information center to educate citizens regarding the proper disposal of used oil. Additionally, MES utilizes the collection sites for the collection of related recyclables, including used antifreeze and used oil filters.

MES also administers funding for the purpose of implementing supplemental environmental projects. Specifically, this funding is used to assist in the construction of rain shelters to minimize

stormwater contact with used oil collection tanks as well as to fund the purchase and/or replacement of above-ground storage tanks.

Since 1988, the Program has resulted in the collection and recycling of over 19.3 million gallons of used oil in the State of Maryland. Similarly, the Program has accomplished the collection and recycling of over 1 million gallons of used antifreeze from Maryland do-it-yourself automobile and boating enthusiasts.

During 2021, the Program collected 442,870 gallons of used oil and 28,738 gallons of used antifreeze from Program-sponsored locations. Additionally, during this period, 169 drums of used oil filters were collected for recycling.



Oakland, Garrett Co

INTRODUCTION

The 2021 Annual Report is provided to the Maryland General Assembly as required by Section 5-1001(g) of the Environment Article, the *Maryland Used Oil Recycling Act*.

The Program is administered by MDE through a MOU with MES. MES designates used oil collection facilities, offers technical and financial assistance to establish collection facilities, routinely inspects and cleans Program-sponsored facilities, provides public education, operates an information center, and implements other non-regulatory provisions of the *Maryland Used Oil Recycling Act*. MDE and MES are pleased to provide the following report detailing the accomplishments, initiatives, and progress of the Program during CY21 as well as plans for CY22.

BACKGROUND

MARYLAND RECYCLING PROGRAM

The Program was created by the *Maryland Used Oil Recycling Act*, which was enacted in 1978. Initial start-up funding for the Program was allocated from energy funds. This funding enabled the

creation of a Program to assist the home mechanic with proper used oil disposal. Farmers and boat owners at marinas also used these facilities for their oil recycling.

MES purchased oil collection tanks, collection boxes, hardware, and signs. County and local governments were solicited to assist in establishing convenient and accessible used oil collection sites for citizens. A variety of collection sites were established. Most are located at government-owned solid waste, public works, and road maintenance facilities.

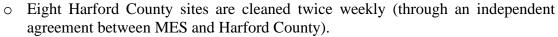
The Program has been successful at recruiting and maintaining donor locations for several reasons: 1) free collection service of used oil; 2) Program-provided financial assistance for tanks and shelters; and 3) the Program assumes the responsibility for disposing of any contaminated used oil.

2021 PROGRAM UPDATES AND ACCOMPLISHMENTS

Since its inception in 1988, the Program has expanded from 44 collection sites to the current 126 operational sites and has recycled more than 19.3 million gallons of used oil over this time period. Collection of used oil from all Program locations yielded 442,870 gallons of used oil in CY21. This was a 6.5% increase from the 415,739 gallons collected in 2020. Historical used oil and antifreeze annual collection results are summarized in graphs at the end of the report. Spreadsheets of the detailed used oil and antifreeze collection records for the participating Program sites are attached as well (Appendix A).

Key Updates and Accomplishments

- Collected and recycled 442,870 gallons of used oil.
 - o Increased from 415,739 gallons in 2020.
- Collected and recycled 169 drums of used oil filters.
- Collected and recycled 28,738 gallons of used antifreeze.
- Developed replacement/upgrade plan for all sites.
- Reopened/upgraded the Hyattsville collection site, which will get a complete cleaning and new paint in spring 2022.
- Updated multiple sites with new spill pallets, gauges, and fill boxes.
- Full tank cleanings and inner sludge removal at Frederick Recycle.
- Performed supplementary cleaning and maintenance at Programsponsored locations during the year.



- o Tank painting and sticker replacement at more than 10 sites.
- o Enhanced cleanings to begin again in 2022 using the mobile cleaning unit.



The Program cost to MDE for FY21 was \$93,514.61. MDE approved \$95,860 for MES to implement the Program in FY22. The current collection contract provides payment per gallon for

collected oil based on a sliding scale. The revenue received in FY21 was \$98,763.03 leading to an estimated program revenue of \$5,248.42. MDE approved funding, coupled with the expected revenue from the new collection contract, brings the total available program funding for FY22 to \$185,352.

Operation and Maintenance

Good housekeeping practices are important aspects of spill control and contamination prevention. As part of its management of the Program, MES has conducted on-site audits of all Program-sponsored collection facilities to ensure that sponsors, recycling coordinators, site supervisors, and site operational staff are aware of their pollution prevention responsibilities. Additionally, MES staff conducted routine cleaning and maintenance, as necessary, to assist the site hosts in maintaining environmental compliance. During CY21, MES performed supplementary cleaning and maintenance at most Program-sponsored locations.



Hyattsville

Dargan Transfer Station

To reduce costs associated with cleanings and water recovery completed by private contractors, MES developed a mobile cleaning trailer for use at oil collection sites. The trailer, equipped with a power washer, water tanks, and a water recovery system allows MES staff to thoroughly clean collection sites and recover the resulting oily water. The mobile cleaning trailer was deployed several times in CY21 for enhanced cleanings and oily water recovery, resulting in significant savings to the Program when compared to contractor cleanings.

MES continually reminds all site hosts that they are responsible for providing day-to-day monitoring and housekeeping of their tanks. MES provides assistance with housekeeping and compliance as needed, based on the results of the routine site inspections. MES maintains a full-time staff to conduct routine site audits and assist with site maintenance and cleaning. Sites are upgraded, as needed, to increase compliance and minimize the potential for impacts to the environment.

Given the concern over proper disposal of used oil, contaminated oil, and unauthorized dumping of trash and hazardous materials, MES continues to urge site hosts to remain in the Program. Due to used oil being easily contaminated with polychlorinated biphenyls, brake cleaning fluids, and other readily accessible chemicals, MES and MDE concur that citizens are better served by local governments staying within the established Program.

Public Outreach

MES and MDE each maintain a web page with information related to the Program.

MES's webpage:

menv.com/service/used-oil-antifreeze-recycling/

MDE's webpage: mde.maryland.gov/programs/Land/OilControl/Pages/UsedOilProgram.aspx

From the MES webpage, Marylanders can find the public information number **800-4RECYCLE** (800-473-2925), and an email address to inquire about proper disposal of used oil and antifreeze. MES also has a listing of collection sites by county. Hundreds of calls were made to the public information number in 2021, with most callers requesting information on used oil collection locations.

During CY21, information was provided to the public about the importance of proper handling, disposal, and recycling of used oil and antifreeze via social media and environmental websites.

PLANNED ACTIVITIES FOR 2022

Administration

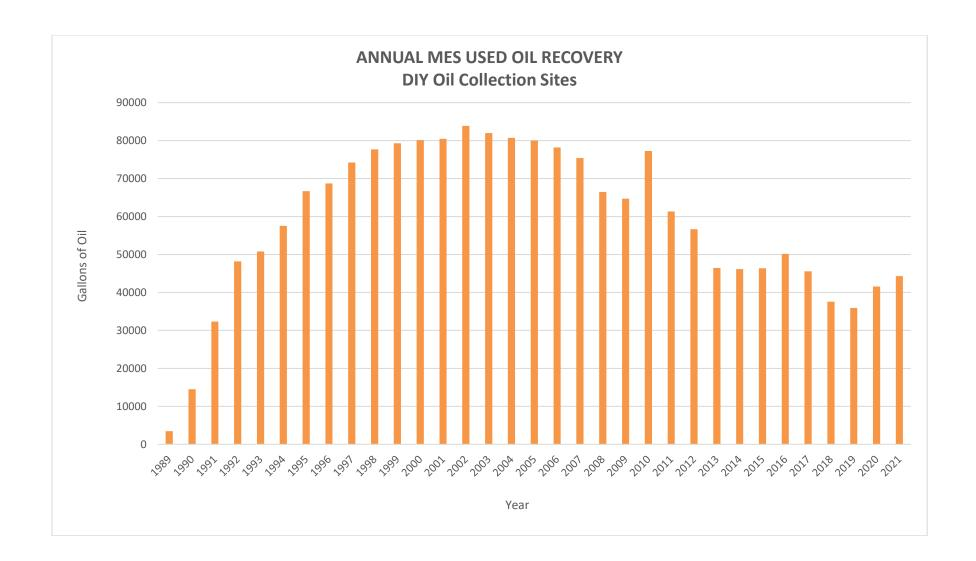
- MDE will continue to fund the Program and MES will continue to implement the Program.
- MES will continue the grant program to assist locations in upgrading existing sites.

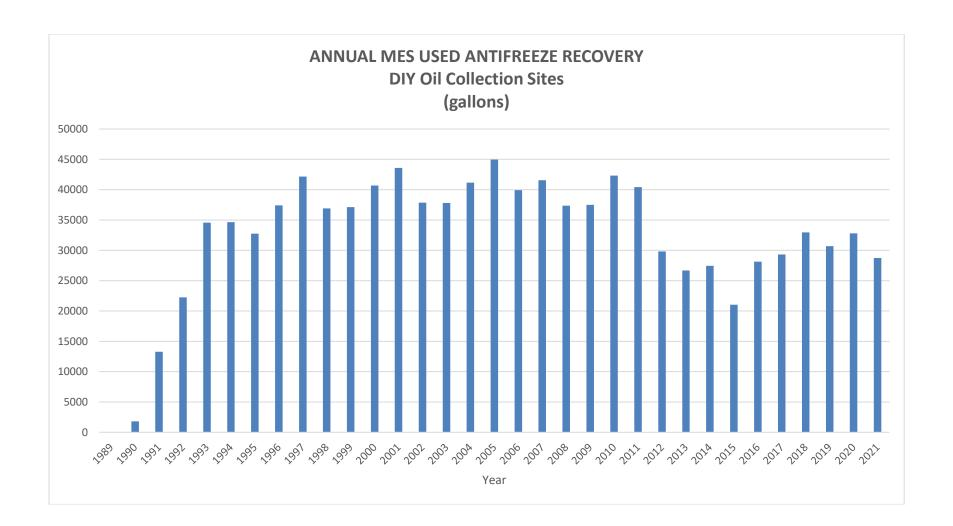
Operation and Maintenance

- MES will continue annual inspections of all Program-participating sites to ensure continued protection of the environment.
- MES will continue the routine maintenance and cleaning program to ensure safe operation at participating sites.
- MES will continue the tank upgrade program by replacing single-wall 275-gallon tanks with new, more environmentally protective double-wall tanks.
- MES will explore ways to improve automated monitoring of participating sites to deter abuse of the facilities.

Public Outreach

- MES will continue updating and linking the used oil recycling pages on menv.com.
- MES will continue public outreach and education at local county events.
- MES will send annual Program reports to statewide solid waste managers and recycling coordinators.
- MES will continue membership in the Association of Responsible Recyclers while updating Program participants and citizens with current information, issues, and trends within the industry.
- MES will explore additional ways to market the Program to the public.





APPENDIX A

USED OIL and ANTIFREEZE COLLECTION DATA

2021

Maryland Environmental Service

2021 Used Oil Collection Report (gallons)

County	Location	January	February	March	April	May	June	July	August	September	October	November	December	Total
	Allegany County Road's	275		151			136		120		130		128	940
	Allegany County SW TF			225			155				200		81	661
	Allegany County Transit			115			72		60		65		51	363
Allegany County	Flintstone SW Collection			360			209				310			879
	Moutainview LF	480		310		550	500		450		390	196	250	3,126
	Penn Mar Recycling	500		535		500	500	500	490		480	196	333	4,034
	Allegany County Oldtown													0
	Annapolis Landing Marina					275		270			330		275	1,150
	Casa Rio Marina					2.0		2.0		50		270	2.0	320
	Crownsville Hospital													0
	Magothy Marina	270												270
Anne Arundel County	Mears Marina	2.10	220				50							270
	Port Annapolis		220		340		- 30		270		275		435	1,320
	White Rocks Marina				340		260		270		270		700	260
	Hidden Harbor Marina						200		500					500
	Eastern Sanitation Yard			228	260			495	86				400	1,469
Baltimore City	Northwest Sanitation Yard			235	200	430		501	382	338		255	400	2,141
	Northwest Transfer Station			233		500		201	136	330		255		636
	Quarantine Road Landfill		495		190	300		450	130	205	600		290	2,230
	Western Sanitation Yard		490		190	81		430		203	000	 	250	81
Deltimorno Constru					21.5	01				270		275		
Baltimore County	Bowley's Marina				215			050	710	270		275		760
	Holly Collection Site	480	550	815	940	1,060	985	850	749	590	785	740	483	9,027
	Melville Collection Site				190				100			-		290
Caroline County	Midshore II Regional Landfill	200		190		355			480		220	-		1,445
•	Old Denton Collection Site				165				200					365
	Preston Collection Site				275			270			260			805
	Denton Dept Public Works													0
	Carroll County Fleet			750	725				195	680			855	3, 205
	Manchester Town Garage		640	490	610	665	300	545	935	275	640	200	540	5,840
	City of Taneytown Recycling			500	190	205		495	305	180	170		485	2,530
	Hampstead Town Maintenance		440	340	171	305	195	340	565	215	390	260	380	3,601
Carroll County	Hoodmill Landfill													0
	Northern Landfill	2,145	835	3,040	2,925	2,860	3,015	2,835	2,935	2,730	2,275	3,195	1,920	30,710
	WestminsterPW	475		960	940	885	815	800	1,085	645	695	1,045	175	8,520
	Freedom District Water													0
	Town of Sykesville	570	550	900	940	1,075	635	275	1,164	755	793	1,255	750	9,662
	Cecil County Central Landfill	1,400	905	1,100	2,175	1,450	1,050	1,228	1,275	1,380	1,596	1,847	1,361	16,767
	Locust Point Marina										200			200
Co sil County	Stemers Run TS	175		430		235		180		340		250		1,610
Ce cil County	Town of Elkton PublicWorks			275	400	185	281	53	300	130		440		2,064
	Woodlawn Transfer Station	450	205	310	720	255	655	530	305	570	225	805	392	5,422
	Bohemia Vista Marina			35							150			185

County	Location	January	February	March	April	May	June	July	August	September	October	November	December	Tota
	Beulah Landfill	425	750			500		410			600			2,68
	Cam bridge WWTP													0
Dorche ster County	City of Cambridge Public Works	300		540	735	600	250	450	520	800	200	512		4,900
	Golden Hill Landfill	320				200			180			120		820
	Secretary Transfer Station	200		210	275			285		260		260		1,490
	Brunswick PW Garage	200		550	550	550	530	525	800	470	415	510		5,100
	Brunswick DWP (Shop)													0
Frederick County	Mt. Airy Maintenance Facility	740	485	1,305	1,425	1,200	1,535	1,225	1,365	1,160	1,450	1,095	1,245	14,230
	Frederick County Recycling	1,150	955	2,855	1,895	2,325	3,260	825	2,670	1,360	1,695	1,695	2,445	23,130
	Town of Thurmont		430	340	550	405	420	425	805	550	580	390	605	5,500
	Bumble Bee			425				550			530	191		1,696
	Garrett County Landfill			485				501			480			1,466
	Garrett Highway Site			360				540			460			1,360
Gamett County	Kings Run Site			775				500			480			1,755
	Route 135			275				475			130	450		1,330
	Town of Grantsville			780				408			840			2,028
	Abingdon Highway Shop	270		640	635	516	645	340	565	250	935	270	529	5,595
	Aldino Highway Shop	450	420	480	710	500	320	857	546	250	915	610	310	6,368
	City of Havre De Grace WW	400	420	265	170	300	190	126	040	200	210	250	466	1,667
	Jarrettsville Highway Shop	1,005	760	1,750	1,295	2,155	1,370	1,770	1,475	515	1,368	1,410	1,375	16,248
	Joppatown WWTP	380	700	275	230	490	225	280	135	270	487	205	465	3,442
Harford County	Norrsville Library Park &Recs	460		425	590	269	380	460	350	330	315	300	330	4, 209
rianora county	Scarboro Landfill	740	380	1,963	1,370	1,215	1,885	1,240	1,780	630	1,749	1,210	1,155	15,317
	Sod Runn WWTP	740	300	1,505	1,370	1,213	1,000	1,240	1,700	030	1,770	1,210	1,155	0
	Town of Aberdeen PW			505	205	275	174	315	160	490	180	380	470	3,154
	Town of Bel Air PW	680	475	650	1,070	700	650	844	910	910	1,290	895	970	10,044
	Whiteford Highway Shop	440	4/3	915	690	495	390	925	705	450	480	575	260	6,325
		440	<u> </u> 	910	1	493	390		705		400		260	
	Duck Puddle Drop Off Haven Harbour Marina				400			380		110	625	145		1,035 625
Kent County				670	500	0.75	7.00	500	545	200		445		
	Ni chol son Drop Off			670	500	875	760	500	515	330	270	415		4,835
	Sharptown Drop off			150	480			280				135		1,045
	Cheltenham WWTP													0
	City of Greenbelt DPW	650	550	1,145	908	719	1,100	862	500	550	550	1,100	1,260	9,894
	City of Hyattsville DPW				l	110				110	165		110	495
Prince George's County	Oty of Laurel DPW	850	500	1,425	1,035	800	755	1,035	813	800	1,605	625	1,085	11,328
	City of New Carrollton DPW	357		1,100	616	568	1,375	899	500	550	530	996	282	7,773
	Town of Cheverly	168				300			275		168			911
	Town of Riverdale Park	275		275	179	132		275	168	275		250	275	2,104
	PG County MRF													0
	Batts Neck Transfer Station		475		375	480	390	460	375	280	295	530		3,660
	Centerville Transfer Station		490	310	400	509	505	485	345	210	330	500		4,084
	Church Hill Transfer Station		500	180	210	323	475	235	130	100	185	150		2,488
Queen Anne's County	Grasonville Transfer Station			325	440	313	300		280	340	140	275		2,413
	Glanding Transfer Station		500	120	200	179		485	150	90	125	215		2,064
	Piney Narrows Yacht Haven		270			165			120	1		275		830
	Queen Anne's Pub landing	350	400	350	430	888	785	580	565	520	570	600	290	6,328

County	Location	January	February	March	April	May	June	July	August	September	October	November	December	Total
	Chance Transfer Station		275		200	140		69		75			218	977
	City of Crisfield DPW													0
	Dublin-Costen TS				110			139		130			68	447
A	Marion- Crisfield TS		550	250	412	290		413	200	120	470		548	3,253
Somerset County	Mt Vernon Transfer Station	380	140	150	400	150		398	220	105	150		213	2,306
	Somers Cove Marina					265								265
	Somerset County Landfill		250		410			242		65	215		157	1,339
	Eastern Correction Institute													0
	Charlotte Hall Conv Center	940	275	880	1,150	1,120	1,280	1,270	943	1,210	1,060	970	892	11,990
	Clements Conv Center	670	220	735	1,290	700	1,120	700	780	780	660	620	534	8,809
	Maryl and Intem Raceway			740			1,050					945		2,735
	Oakville Conv Center	390	450	710	610	720	830	620	565	470	600	520	465	6,950
St Mary's County	Ridge Conv Center	260	200	380	300	400	445	345	205	300	320	250	312	3,717
	St Andrew Conv Center	950	345	876	1,375	550	1,625	1,105	600	1,100	1,115	1,025	659	11,325
	St Andrew Vehicle Main	450		325	110	840		340	535	90		340	48	3,078
	Valley Lee Conv Center	540	270	480	630	570	730	580	394				336	4,530
	St Mary's Airport													0
	Bellevue Landing			70			70		95			75		310
	Dogwood Harbor		170			330	330		242	125		400		1,597
- 11	Midshore Regional Landfill		480	200		150	865	330	262	200	200	295		2,982
Talbot County	Ne avitt Landing		160		210	120	65	200	95	130		115		1,095
	Oak Creek Landing	220	270	270		490	100	175	200	470	200	250	220	2,865
	Trappe Landing		275	110	60	150	130		275	155		135		1,290
	Dargan Transfer Station			100	540			185				270		1,095
	GreensburgTS	275		275			420	245	240	370		410		2,235
	Hancock Landfill			130	140		267			272			15	824
Washington County	Kaetzel Transfer Station				1,140		275	235	200	260		270		2,380
	40West Landfill	860		1,135		1,105	1,465		860	660	845	630	550	8,110
	Town of Boonsboro			•	60	335	Í		340					735
	Airport Conv Center		140	90		131		165	70	65				661
	Bivalve Conv Center			275	270	70			70					685
	Delmar Conv Center	105			275	116		270	70	50		160		1,046
	Fruitland Conv Center					150		140	80	65				435
	Hebron Conv Center					190		75			265	70		600
	Mardela Springs Conv Center	100			1,150	200		85	70		70			1,675
Wicomico County	Newland Park LF Conv Center	450	1,900	810	135	1,450	730	340	975	1,620	940	920		10,270
	Parsonsburg Conv Center		275	160	60	170		270	200	110	130	100		1,475
	Quantico Conv Center			270		40		75		70				455
	Sharptown Conv Center				170	75		55		230		175		705
	Wango Conv Center			275		120		265	200	60		240		1,160
	Wicomico Co. SW & Recycling				420			1,160		270				1,850
	Berlin Conv Center	540		525	300	865		750	320	835	560	530		5,225
	Central Landfill			420	240			170	170	125	80			1,205
Worce ster County	Pocomoke City Conv Center			330	150	210		133	190	140			315	1,468
•	Snow Hill Conv Center			270		275		270	120	215	130			1,280
	Worcester County DPW													0
	·													
		January	February	March	April	May	June	July	August	September	October	November	December	2021. Total
Total Gallons		24,960	19,825	46,353	43,256	43,114	40,279	43,183	40,575	33,455	40,326	38,483	29,061	442,870

Maryland Environmental Service

2021 Antifreeze Collection Report (gallons)

Ct-	1		F-1	14L	A1		b	la de		C4b	0-4-6	N	D	7-4-1
County	Location	January	February	March	April	May	June	July	August	September	October	November	December	Total
	Allegany County Road's											-		0
	Allegany County SW TF							-	.			-		0
	Allegany County Transit							-						0
Allegany County	Flintstone SW Collection													0
	Moutainview LF			75									20	95
	Penn Mar Recycling			45		60	70	170	1		90		10	445
	Allegany County Oldtown							ļ	ļ					0
	Annapolis Landing Marina							75					5	80
	Casa Rio Marina					30			ļ			15		45
	Crownsville Hospital													0
Anne Arundel County	Magothy Marina													0
Anne Aranaer Country	Mears Marina						10							10
	Port Annapolis				105						70		175	350
	White Rocks Marina						20							20
	Hidden Harbor Marina								30					30
Baltimore City	Eastern Sanitation Yard													0
	Northwest Sanitation Yard													0
	Northwest Transfer Station													0
	Quarantine Road Landfill													0
	Western Sanitation Yard						75							75
Baltimore County	Bowley's Marina				50					15		15		80
	Holly Collection Site			125				80	70		55	30		360
	Melville Collection Site				30									30
	Midshore II Regional Landfill						50							50
Caroline County	Old Denton Collection Site													0
	Preston Collection Site				30									30
	Denton Dept Public Works													0
	Carroll County Fleet					285								285
	Manchester Town Garage		150		115	35		70			160		170	700
	City of Taneytown Recycling		100		110	- 55		1			100		1.0	0
	Hampstead Town Maintenance			45					25			15	60	145
Carroll County	Hoodmill Landfill			40					20			13	- 33	0
our on oourry	Northern Landfill	200	225	530	305	320	200	175	275	45	275	265	335	3,150
	WestminsterPW	200	223	330	303	320	200	1/3	273	13	2/3	203	333	0,100
	Freedom District Water													0
	Town of Sykesville	150		100	80			+	40	25	115	125		635
	Cecil County Central Landfill	250		100	95	55		55	40	25 150	115	125	125	730
		∠50			30	- 55		55		150			125	
	Locust Point Marina			70				-				-		0 70
Ce cil County	Stemers Run TS			70	,-			-				 		70
	Town of Elkton PublicWorks			30	40	10	5	4				40		125
	Woodlawn Transfer Station			_				165			_			165
	Bohemia Vista Marina			5							20			25

County	Location	January	February	March	April	May	June	July	August	September	October	November	December	Total
	Beulah Landfill		40											40
	Cambridge WWTP													0
Dorche ster County	City of Cambridge Public Works			135			115	10	50			50		360
	Golden Hill Landfill													0
	Secretary Transfer Station			15								15		30
	Brunswick PW Garage													0
	Brunswick Dept PW													0
Frederick County	Mt. Airy Maintenance Facility			195	230	65	35	175	120	110	125	225	65	1,345
·	Frederick County Recycling	75	150	175	130	140	125	200	150	125	200	150	510	2,130
	Town of Thurmont			110		45						100	15	270
	Bumble Bee							50			75			125
	Garrett County Landfill										20			20
	Garrett Highway Site										60			60
Garrett County	Kings Run Site							50			40			90
	Route 135			40										40
	Town of Grantsville			75		90		75			60			300
	Abingdon Highway Shop	100			65	40	160		50		115	60	40	630
	Aldino Highway Shop	250	60		100			55	40	130	165		150	950
	City of Havre De Grace WW			55										55
	Jarrettsville Highway Shop	200	100	140	25	105	40	175	25		220	195	340	1,565
	Joppatown WWTP	150		100		100		25		25	25	25		450
Harford County	Norrsville Library Parks&Recs													0
,	Scarboro Landfill		150	160	65	140	70	65	155		205	250	135	1,395
	Sod Runn WWTP													0
	Town of Aberdeen PW							45				75		120
	Town of Bel Air PW	200			40	90			45	50	195	200	100	920
	Whiteford Highway Shop	150		25	25	30		165	40		145	30		610
	Duck Puddle Drop Off									15		10		25
	Haven Harbour Marina										110			110
Kent County	Nicholson Drop Off				45	40	60				85	35		265
	Sharptown Drop off											20		20
	Cheltenham WWTP													0
	City of Greenbelt DPW			110	55		110				110		110	495
	City of Hyattsville DPW													0
	City of Laurel DPW	180			70		45		100		85	25	65	570
Prince George's County	City of New Carrollton DPW			55	55			55			55	55		275
	Town of Cheverly													0
	Town of Riverdale Park													0
	PG County MRF													0
	Batts Neck Transfer Station				25	5	40	20	15	10		50		165
	Centerville Transfer Station					290			75			250		615
	Church Hill Transfer Station			30		3	20					55		108
Queen Anne's County	Grasonville Transfer Station			50	15	10			25	45		35		180
	Glanding Transfer Station					50		50		15		45		160
	Piney Narrows Yacht Haven					15			10	1				25
	Queen Anne's Pub landing								1					0

County	Location	January	February	March	April	May	June	July	August	September	October	November	December	Total
	Chance Transfer Station													0
	City of Crisfield DPW													0
	Dublin-Costen TS							5						5
	Marion-Crisfield TS			15	110					50			65	240
Somerset County	Mt Vernon Transfer Station					25			40		15		15	95
	Somers Cove Marina					20								20
	Somerset County Landfill				50					30			3	83
	Eastern Correction Institute													0
	Charlotte Hall Conv Center	100			100	145	35	100	65	15	40	60	25	685
	Clements Conv Center					70	40		50	10	30	25		225
	Maryland Intern Raceway													0
	Oakville Conv Center			55	30	20	45		65	20	100	25	50	410
St Mary's County	Ridge Conv Center				40	20		20	20	20	15	25	20	180
71111 2	St Andrew Conv Center		85	55	50	40	105	130	40	80	65	45	130	825
	St Andrew Vehicle Main		- 55		- 55	65	100	100	1	1 00		1 10	100	65
	Valley Lee Conv Center		60		30	35	40							165
	St Mary's Airport		- 00		- 30	- 55	70							0
	Bellevue Landing													0
Tal bot County	Dogwood Harbor													0
	Midshore Regional Landfill		100	70						135		75		380
	Ne avitt Landing		100	70						133		/3		0
	Oak Creek Landing									<u> </u>				0
	Trappe Landing													0
				20	 		 	40				1		60
	Dargan Transfer Station			30				40 75		15				
	Greensburg TS Hancock Landfill			15				/5		15			70	120
Washington County				15	-							1 45	//	85
	Kaetzel Transfer Station			400		405		50		05		15		65
	40 West Landfill	200		100		125				95	55	75	30	680
	Town of Boonsboro								05					0
	Airport Conv Center								25			<u> </u>		25
	Bivalve Conv Center				20	20				_				40
	Delmar Conv Center				50		-							50
	Fruitland Conv Center									15				15
	Hebron Conv Center					50	-	20		-				70
Wicomico County	Mardel a Springs Conv Center				75	20				105		445		95
	Newland Park LF Conv Center		250	90	20	395	75			125	80	115		1,150
	Parsonsburg Conv Center						-		30	-		10		40
	Quantico Conv Center			25	40		-							65
	Sharptown Conv Center									10				10
	Wango Conv Center									-				0
	Wicomico Co. SW & Recycling				40	100		100						240
	Berlin Conv Center	45				55		50	20	30	40	25		265
	Central Landfill					20			15					35
Worcester County	Pocomoke City Conv Center												2	2
	Snow Hill Conv Center													0
	Worcester County DPW													0
		_												
		January	February	March	April	May	June	July	August	September	October	November		2021 Totals
Total Gallons		2,250	1,370	2,970	2,450	3,278	1,590	2,595	1,710	1,410	3,320	2,955	2,840	28,738